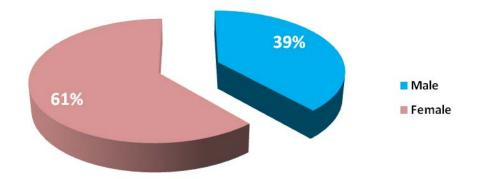
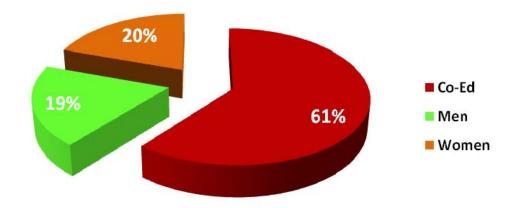
Fall 2010 Students Living On-Campus By Gender



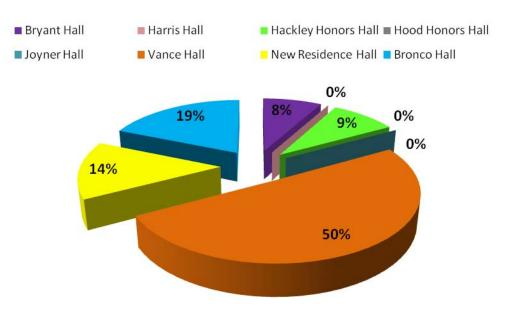
| Gender | Tally | Percentage |
|--------|-------|------------|
| Male | 449 | 39% |
| Female | 717 | 61% |
| Total | 1,166 | 100% |

Fall 2010 Students Living On-Campus By Dormitory Gender



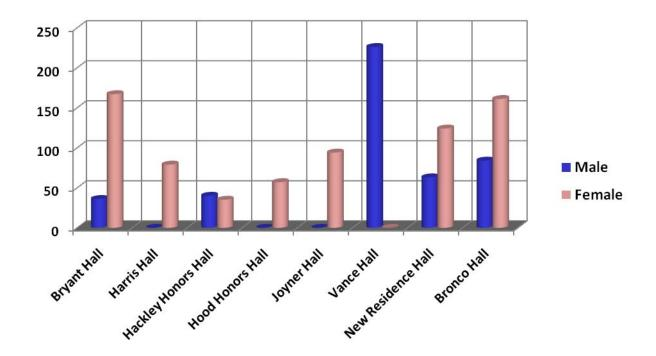
| Dormitories | | | |
|-------------|-------|------------|--|
| By Gender | Tally | Percentage | |
| Co-Ed | 710 | 61% | |
| Men | 226 | 19% | |
| Women | 230 | 20% | |
| Total | 1,166 | 100% | |

Fall 2010 Total Residence Hall Occupation



| Residence Hall | Male | Female | Total |
|---------------------|------|--------|-------|
| Bryant Hall | 36 | 167 | 203 |
| Harris Hall | 0 | 79 | 79 |
| Hackley Honors Hall | 40 | 35 | 75 |
| Hood Honors Hall | 0 | 57 | 57 |
| Joyner Hall | 0 | 94 | 94 |
| Vance Hall | 226 | 0 | 226 |
| New Residence Hall | 63 | 124 | 187 |
| Bronco Hall | 84 | 161 | 245 |
| Total | 449 | 717 | 1,166 |

Fall 2010 Residence Hall Occupation By Gender



| Residence Hall | Male | Female | Total |
|---------------------|------|--------|-------|
| Bryant Hall | 36 | 167 | 203 |
| Harris Hall | 0 | 79 | 79 |
| Hackley Honors Hall | 40 | 35 | 75 |
| Hood Honors Hall | 0 | 57 | 57 |
| Joyner Hall | 0 | 94 | 94 |
| Vance Hall | 226 | 0 | 226 |
| New Residence Hall | 63 | 124 | 187 |
| Bronco Hall | 84 | 161 | 245 |
| Total | 449 | 717 | 1,166 |